

Literature Talk Fabian Schneider Konstanz, 18.10.2017

Overview

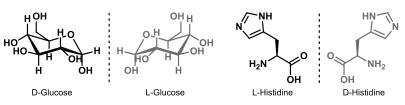
- 1) Motivation
- 2) The nonlinear Effect in asymmetric catalysis
 - First encounters
 - Basic principles
 - Formalization and models
 - Synthetic use
 - Further examples
- 3) Asymmetric autocatalysis
 - The Frank model
 - The Soai reaction
 - The NLE vs autocatalysis
 - Absolute asymmetric catalysis via CPL
 - Spontaneous asymmetric catalysis
- 4) Conclusions and Summary

Further reviews:

2

Angew. Chem., Int. Ed. 1998, 37, 2922-2959 - NLE basic principles
Adv. Synth. Catal. 2001, 343, 227-233 - NLE basic principles
Angew. Chem., Int. Ed. 2009, 48, 456-494 – NLE, many examples
Chem. Rev. 2003, 103, 3369-3400 - NLE and autocatalysis, many examples
Proc. Natl. Acad. Sci. U. S. A. 2004, 101, 5732-5736 - autocatalysis and the origin of homochirality
Chem. Soc. Rev. 2002, 31, 211-222 - brief overview NLE and autocatalysis
Acc. Chem. Res. 2000, 33, 382-390 - focus on autocatalysis

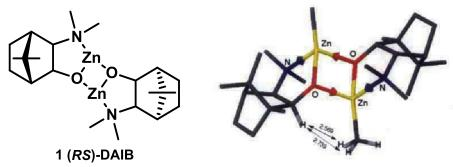
Motivation



1 The origin of homochirality in nature is one of the central questions concerning the origin of life. This issue can be divided into two aspects:

- 1) Existence of an ,mirror symmetry' breaking event, leading to a bias in enantiomeric ratio
- 2) Amplification this (small) bias towards homochirality

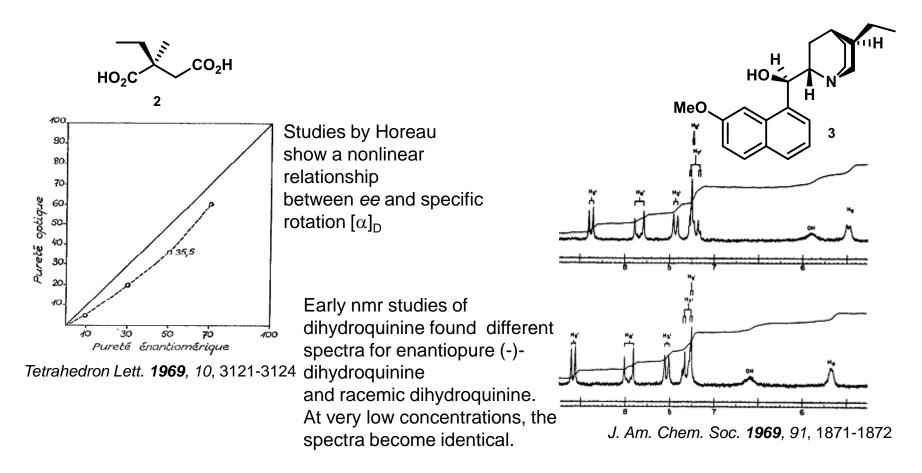
Existing approaches for the mirror symmetry breaking event (CPL, asymmetry in electroweak interaction, specific surface processes on crystals) can only produce small enantiomeric excess (< 2%). Thus an amplification mechanism must take place to obtain homochirality.



2 Synthetic use to enhance the enantiomeric excess of a product obtained from a reaction with an auxiliary/catalyst with low *ee*.

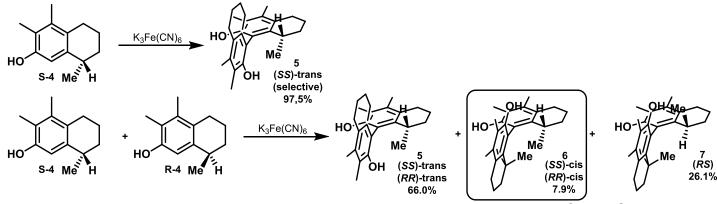
Proc. Natl. Acad. Sci. U. S. A. **2004**, 101, 5732-5736 Physical Review **1956**, 102, 290-291 Physical Review **1957**, 105, 1413-1415 Angew. Chem., Int. Ed. **1999**, 38, 3418-3438 Naturwissenschaften **1929**, 17, 227-228 Chemistry – A European Journal **1996**, 2, 1173-1181

The nonlinear effect (NLE) in asymmetric catalysis – first encounters



Early studies found in specific cases unexpected differences in the behavior of enantiopure (or enantioenriched) and racemic samples of substance, even in a nonchiral environment. Those can be sufficiently explained by a noncovalent dimerisation (n-merisation) of a molecule, e.g. by hydrogen bonds, whereas the combination with a molecule of specific configuration (same or opposite) is preferred (*,diastereomeric solute-solute interactions*').

The nonlinear effect (NLE) in asymmetric catalysis – first encounters

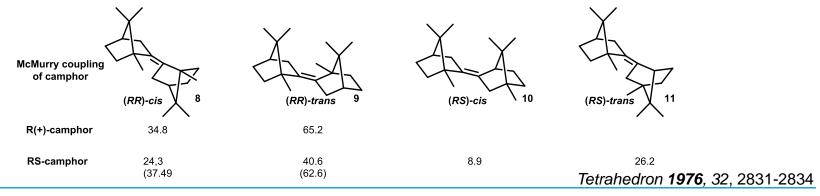


J. Am. Chem. Soc. 1976, 98, 3372-3373

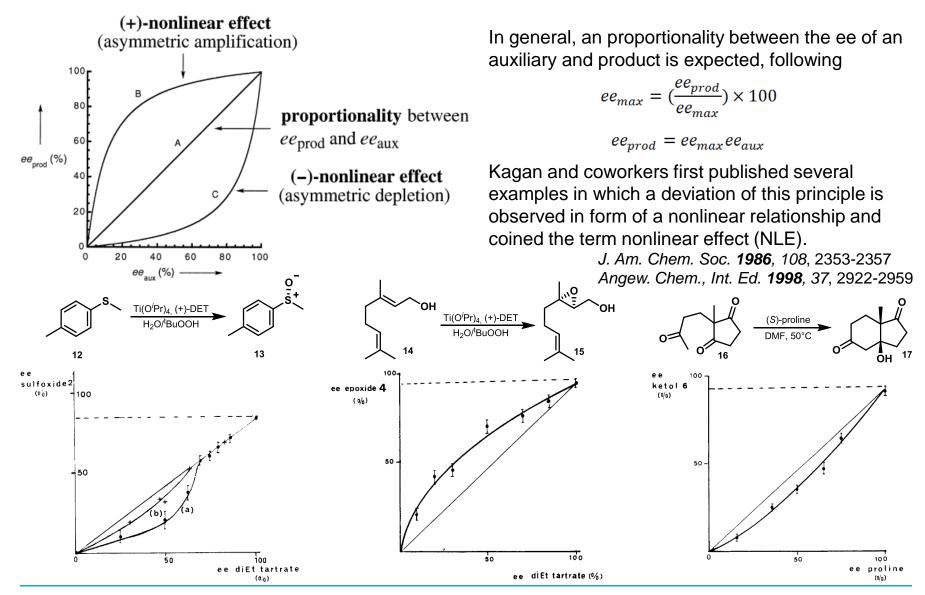
In Feringa's argumentation molecules of a given enantiomer have different chemical surroundings in either a racemate or an enantiopure solution. Since the previous examples indicate that nonbonding interactions can occur, that are specific for combinations of either same or opposite enantiomers. Feringa estimates differences in the transition state energies.

 $\Delta G_R^{\neq} - \Delta G_{RS}^{\neq} \approx 20 - 5000 \ cal/mole$

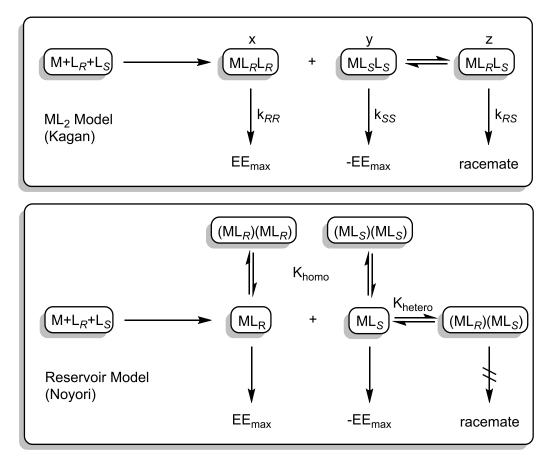
Feringa proposes that this may influence the outcome of certain reactions in terms of selectivity. Noteworthy, he predicts systems of a ,ML₂' type as later investigated by Kagan and Noyori.



The NLE: basic principles and requirements



NLE – basic principles and requirements



In Kagan's ML_2 model the ee can be expressed as

$$ee_{prod} = (ee_{max}ee_{aux})\frac{1+\beta}{1+g\beta}$$

whereas β describes the relative concentrations of homo- and heterochiral complexes.

$$S = \frac{z}{x+y}$$

The factor g describes the relative catalysis activity of the homo- and heterochiral complexes.

$$g = \frac{k_{RS}}{k_{RR}}$$

For **g** < 1 a (+)-NLE, for **g** > 1 a (-)-NLE is obtained.

An important consequence of the reservoir model is that amplification only occurs if

 $K_{hetero} > 2K_{homo}$

 Kagan
 Noyori

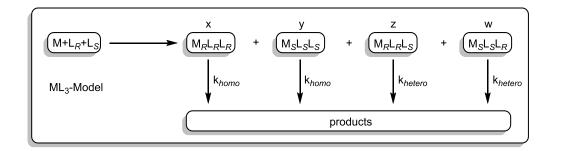
 J. Am. Chem. Soc. 1986, 108, 2353-2357
 J. Am. Chem. Soc. 1995, 117, 4832-4842.

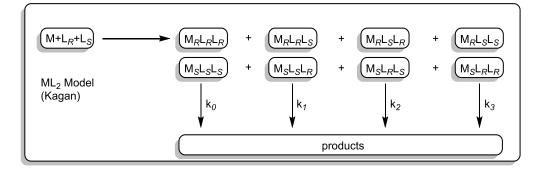
 Angew. Chem., Int. Ed. 1998, 37, 2922-2959
 J. Am. Chem. Soc. 1995, 120, 9800-9809.

 Adv. Synth. Catal. 2001, 343, 227-233
 Angew. Chem., Int. Ed. 2009, 48, 456-494

Chiral Amplification

The NLE – quantification and formalization: other scenarios



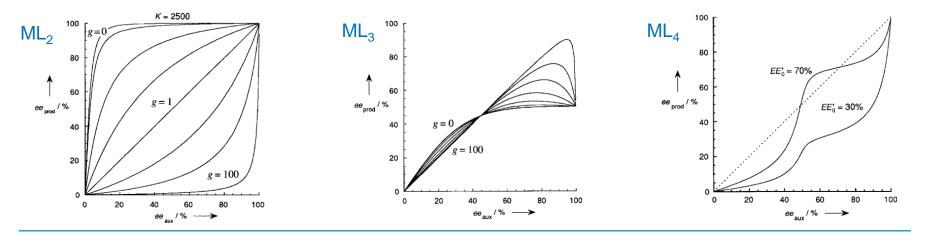


More complex relationships are obtained for complexes bearing 3 or 4 ligand. Further introduction of a chirality center at the metal/ a chiral-at-metal scenario might be considered.

A special case represent reactions where the products themselves interact with the catalyst (e.g. In case of asymmetric autocatalysis), since the ee of the catalyst/ auxiliary does not remain constant.

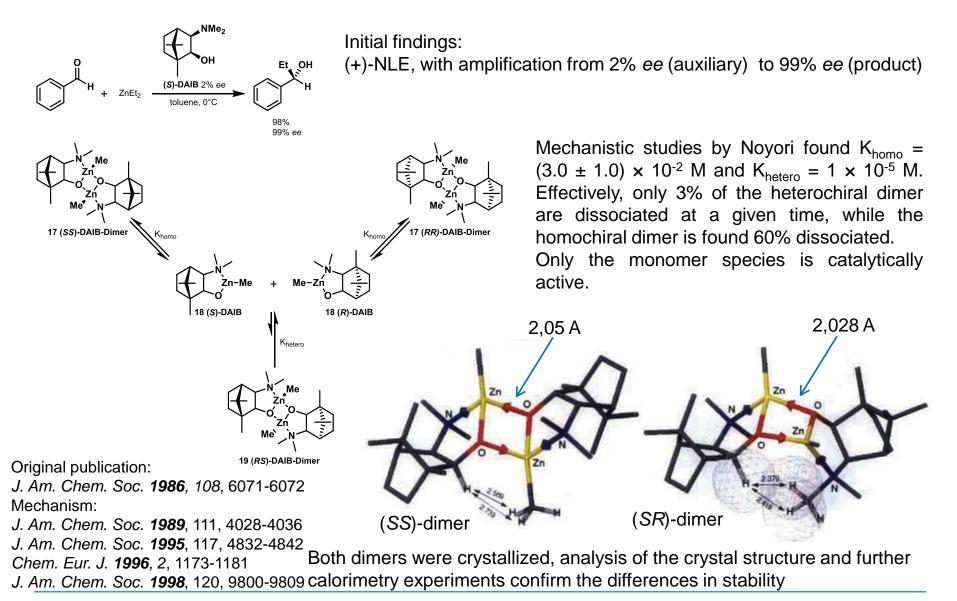
ML_n systems:

Angew. Chem., Int. Ed. **1998**, 37, 2922-2959 Adjustment for autocatalysis J. Am. Chem. Soc. **2001**, 123, 10103-10104

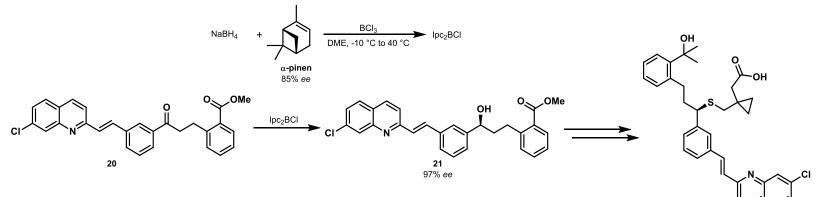


18.10.2017

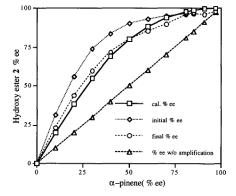
The NLE: a case study



The NLE: a case study



Graph. Calculated and experimental % ee of hydoxy ester 2



18.10.2017

Initially Merck chemists suspected a ML_2 type model with an nonreactive (+-)-isomer (g=0). This is in accordance with the final *ees*, but cannot account for the dependence of the *ees* with the conversion.

Tetrahedron Lett. **1997**, 38, 2641-2644

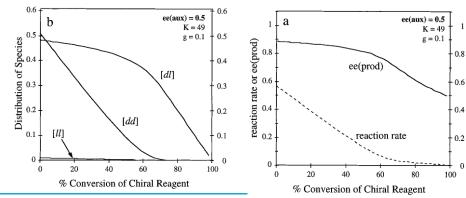
Singulair (asthma medication, Merck)

1997, 38, 2641-2644 *J. Am. Chem. Soc. 1998, 120*, 13349-13353

Deviations from the ML₂ model:

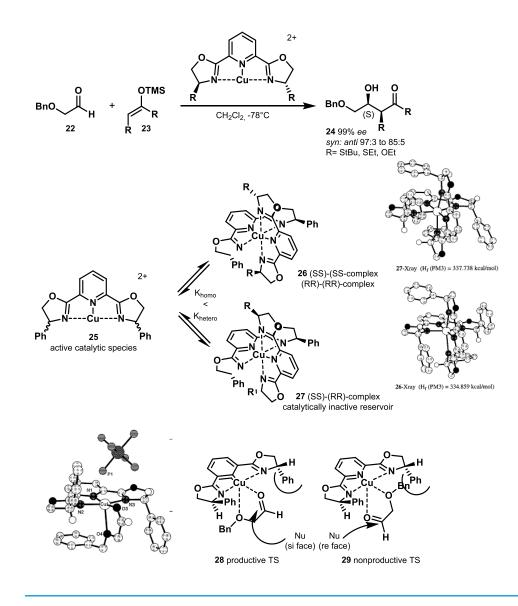
- 1) Ligand exchange is not fast on reaction scale
- 2) Species are consumed upon reaction

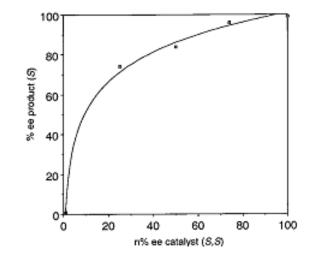
A modified ML_2 model by Blackmond accounts for this factors. With K=49 and g=0.1 a good fit of the experimental data is obtained. Note that the slower reaction rate of the heterochiral (+-)-species causes also a increase in its relative concentration, causing decay of the enantioselectivity.



Universität Konstanz

The NLE: expanding the scope



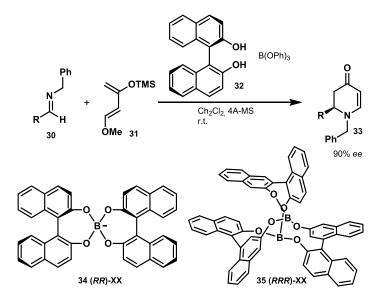


Evans and coworkers report a strong (+)NLE in a Cu catalyzed asymmetric Mukayama aldole reaction. The data fits a ML₂ model with g=0.


The stereochemical outcome is explained by steric shielding of one side of the carbonyl by the phenyl group. An alternative orientation of the carbonyl group on the other hand in the axial position gives weaker coordination, thus activation, leading to a nonproductive TS.

J. Am. Chem. Soc. **1999**, 121, 669-685

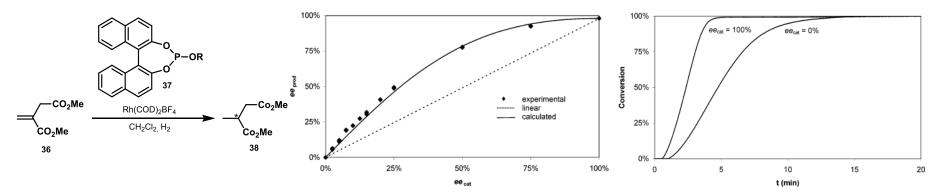
The NLE: expanding the scope



Tetrahedron: Asymmetry 2003, 14, 1965-1968.



An appearance of a (+)-NLE upon usage of scalemic binole and $B(OPh)_3$ in 2:1 ratio implies a homochiral (*RR*) or (*RRR*) complex as active catalytic species. This is also an example that the appearance of a NLE can be used to probe reaction mechanisms.



A (+)-NLE was reported for Rh-catalysed hydrogenation using binol ligands. The data fitted a ML_2 model with K=4, g=0. Note that this example also illustrates that the price for a strong (+)-NLE with an auxiliary with poor ee a decrease in reaction rate is. *J. Am. Chem. Soc.* **2005**, 127, 10305-10313

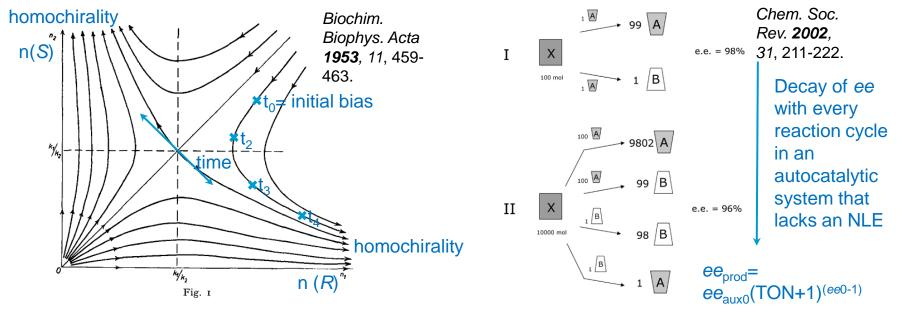
Autocatalysis and the origin of homochirality: the Frank model

By a *simple mathematical demonstration*' Frank's model shows that systems that inherit a set of specific prerequisites will be driven towards homochirality starting from a small bias in the enantiomeric ratio.

Those prerequisites are:

1) ,Selfreplication' - i.e. asymmetric autocatalysis

2) , Antagonistic principle' - suppression of the activity of the minor enantiomer i.e. a NLE

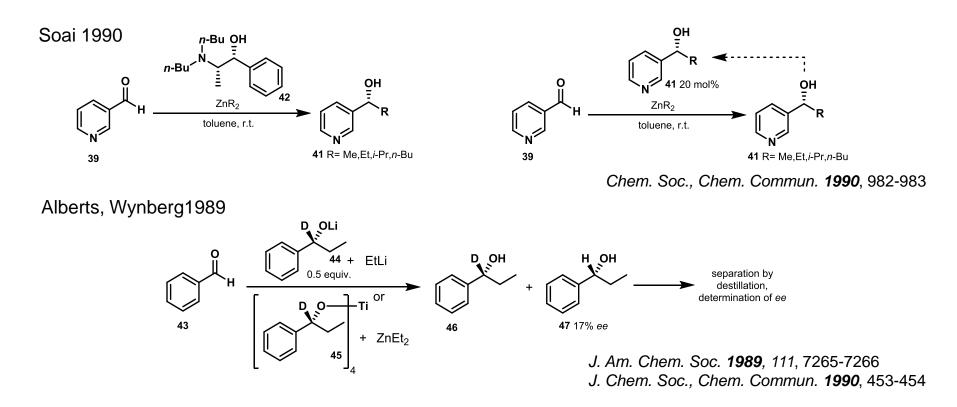


Further implications:

A system that inherits asymmetric autocatalysis, but not antagonistic effects tends towards a decay of the enantiomeric excess and eventually racemization. This is a consequence of imperfect stereo induction $(ee_0 < 1)$.

,The main conclusion established is that spontaneous synthesis is a natural property of life, which may be present in simpler autocatalytic systems. A laboratory demonstration may not be impossible'

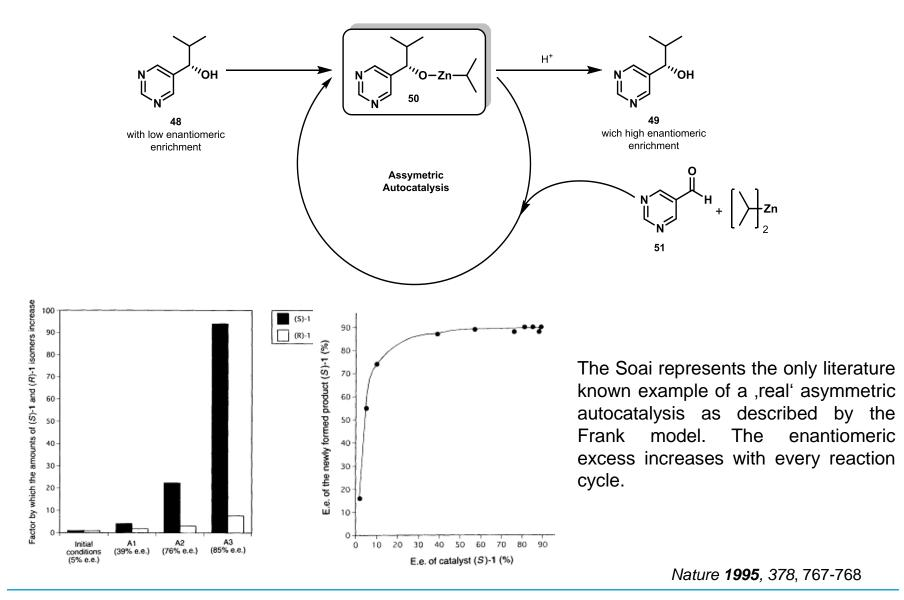
First example of an autocatalysis system: The Soai reaction (I) and its limitations



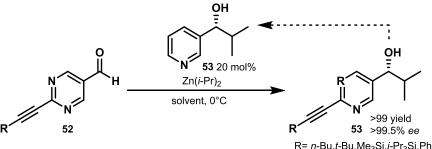
Alberts, Wynberg demonstrated 1989 the concept of enantioselective autoinduction for the alkylation of benzaldehyde. Soai published 1990 a similar system that exemplified enantioselective autocatalysis for the first time in literature.

However, the enantiomeric excess of this systems decrease with reaction cycle, thus represent not autocatalytic system in the sense of the Frank model. An ,antagonistic principle' is missing.

First example of an Frank type autocatalysis: The Soai reaction (II)



Autocatalysis: engineering the Soai reaction



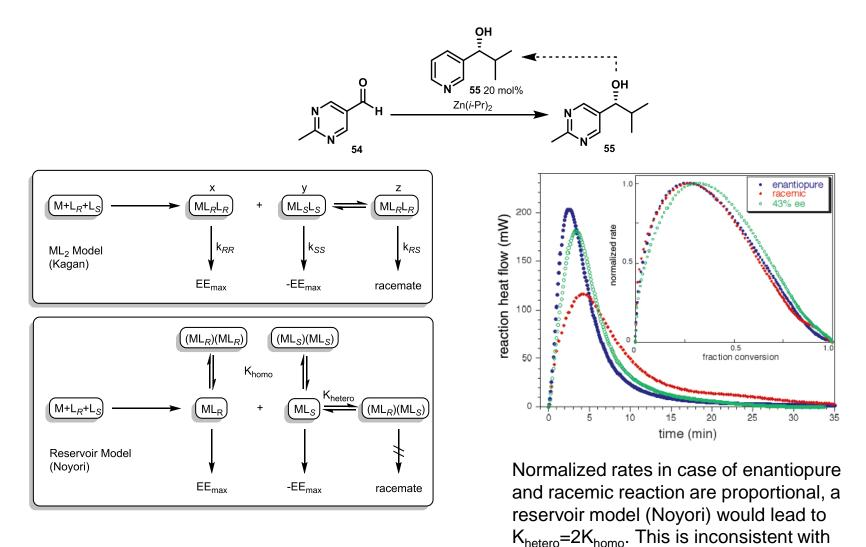
Eintrag	х	Lösungsmittel	asym. Autokat. und Produkt ee [%]	neu gebildetes Produkt		Runde	asym. Autokat. ee[%]	Produkt Ausb.[%] <i>ee</i> [%]		Verstärkungsfaktor ^[b]
				Ausb. [%]	%] ee [%]	1	>99.5 (2a)	>99	>99.5 (2b)	6
1	2.2	Toluol ^[a]	99.3 (S)	98	99.1 (S)	2	>99.5 (2b)	> 99	>99.5 (2c)	6 ²
2	2.2	Cumol ^[a]	99.4 (S)	98	99.3 (S)	3	>99.5 (2c)	>99	>99.5 (2d)	6 ³
3	2.2	tert-Butylbenzol ^[a]	99.3 (S)	99	99.1 (S)	4	>99.5 (2d)	>99	>99.5 (2e)	64
4	2.2	Cumol ^[b]	>99.5(S)	99	>99.5(S)	5	>99.5 (2e)	>99	>99.5 (2 f)	$6^5 \approx 8 \times 10^3$
5	1.7	Cumol ^[b]	>99.5(S)		>99.5(S)	6	>99.5 (2 f)	>99	>99.5 (2g)	66
6		Cumol ^[b]	>99.5(R)		>99.5(R)	7	>99.5 (2 g)	>99	>99.5 (2h)	67
						8	>99.5 (2h)	>99	>99.5 (2i)	6 ⁸
						9	>99.5 (2j)	>99	>99.5 (2k)	6 ⁹
						10	>99.5 (2k)	>99	>99.5 (21)	$6^{10} \approx 6 \times 10^7$

The enantiomeric excess of a given asymmetric reaction depends on the difference of the free energies of the Gibbs free energy of the (R)- and (S)-transition states.

$$\frac{n_R}{n_S} = \frac{k_1}{k_2} = e^{\frac{-\Delta\Delta G^{\neq}}{RT}}$$

thus really high ee values are increasingly difficult to reach. In light of this, the improved Soai reaction represents a remarkable example. Angew. Chem. 1999, 111, 746-748

What makes the Soai reaction (II) a ,real' Frank type autocatalysis?

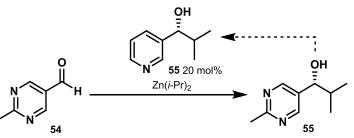


this model.

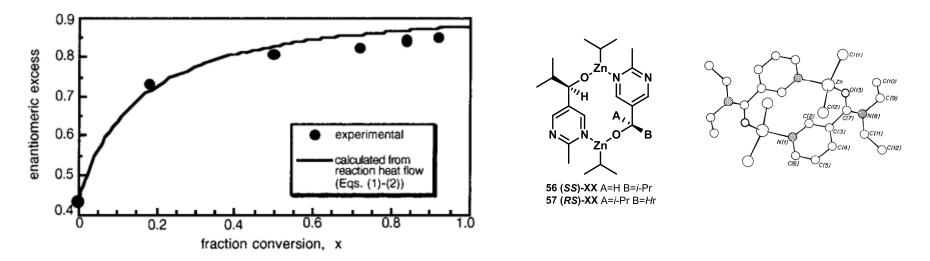
J. Am. Chem. Soc. **2001**, 123, 10103-10104 Proc. Natl. Acad. Sci. U. S. A. **2004**, 101, 5732-5736

18.10.2017 Chiral Amplification

What makes the Soai reaction (II) a ,real' Frank type autocatalysis?



If Kagan's ML₂ model is modified to account for the shifting auxiliary *ee* and concentration the kinetic data can be reasonably fitted.



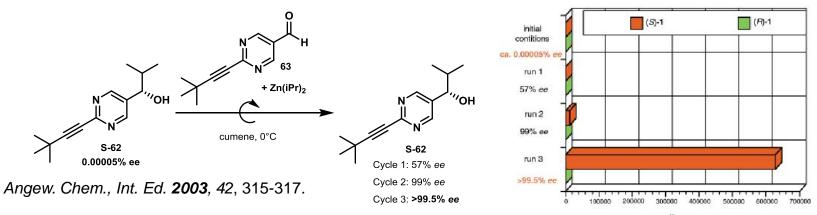
This lead Blackmond to the implication that the active catalyst is a dimer. Crystal structures of similar structures are reported.

J. Am. Chem. Soc. **2001**, 123, 10103-10104 Proc. Natl. Acad. Sci. U. S. A. **2004**, 101, 5732-5736 Inorg. Chim. Acta **1984**, 84, 41-50.

Angew. Chem., Int. Ed. 2004, 43, 4490-4492 Autocatalysis and CPL: absolute asymmetric synthesis J. Am. Chem. Soc. 2005, 127, 3274-3275 Kuhn 1929 J. Am. Chem. Soc. 1998, 120, hν hν 280 nm 280 nm 12157-12158 **r**CPL **ICPL** Naturwissenschaften 1929. ö ö 17, 227-228 58 S-59 R-59 $[\alpha]_{D} = -0.05^{\circ}$ $[\alpha]_{D}$ = +0.05° As a consequence of different absorption of light of I-CPL and r-CPL for an given enantiomer, photolysis of a racemate with CPL leads to optically active material. Soai 1998 ОН R-61 1st Soai reaction CPL-photolysis chiral Optically active material Initiator very high ee symmetry breaking cvcle amplification 60 very low ee он S-61 entry^a chiral initiator pyrimidyl alkanol 2 Alternatively certain olefins or (racemic) alkyl-substituted ee / % ee. / % pyrimidyl alcohols themselves can be used OH 1 ca. 0.1 (S) 68 (R) 2 Ph CO₂Me ca. 0.1 (R) 70 (S) OH 3 ca. 0.05 (S) 54 $(R)^{b}$ ΌН °CO₂Me 4 ca. 0.05 (R) $38(S)^{c}$ CO₂H 5 ca. 0.1 (S) 76 (R) r-CPL t-Bu R-62 Ph * 6 ca. 0.1 (R) 73 (S) extremely low ee after CPL 'он NHMe 7 79 (R) 53%-99% ee after amplification ca. 0.1 (S) Ph * Me 8 ca. 0.1(R)85 (S) ′′он I-CPL 62 t-Bu 9 ca. 0.1(S)73 (S) 10 ca. 0.1 (R) 76 (R) S-62 t-Bu

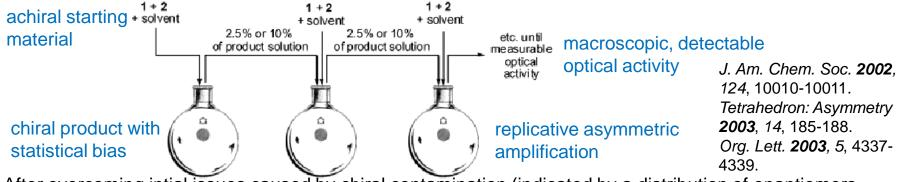
18.10.2017

Autocatalysis: can statistical fluctuations lead to spontaneous absolute asymmetric synthesis?



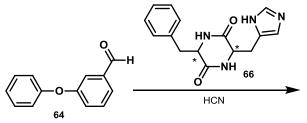
As demonstrated by Soai, even very small ees in the range of 10⁻⁵ can be easily amplified to macroscopically accessible optical activity. This may not yet represent the limit.

Statistically, a racemate of **n** molecules should still exhibit a random bias for one enantiomer by $n^{1/2}$, so for 1 Mole n $\approx 10^{23}$ and $n^{1/2} \approx 10^{11}$ which leads to $ee \approx 10^{-12}$. For a nanomole one would obtain $ee \approx 10^{-7}$...



After overcoming initial issues caused by chiral contamination (indicated by a distribution of enantiomers that varies significantly from unity), the groups of Soai (2002) and Singleton (2003) could demonstrate an spontaneous asymmetric catalysis. The even probability of an (R) or (S) detection event indicates that chiral impurities as origin of the chirality are unlikely.

Autocatalysis and organocatalysis



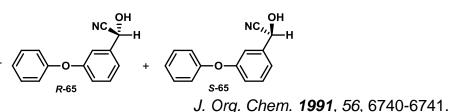


Table I. Effect of the Initial Presence of (S)-2 or (R)-2 on the Enantioselective Addition of Hydrogen Cyanide to 3-Phenoxybenzaldehyde (1) Catalyzed by (R,R)-3^a

methodª	time (h)	conversion of 1 ^{b,c} (%)	optical purity of (S)-2 ^{c,d} (% ee)
A	0.5	21	34.4
	1	39	66.2
	2	92	91.6
	4	94	92.0
в	0.5	59 (55)	95.4 (95.8)
	1	81 (79)	96.0 (96.4)
	2	93 (92)	96.4 (96.8)
	4	95 (95)	96.2 (96.6)
С	0.5	24 (17)	25.1 (34.8)
	1	43 (38)	54.0 (66.2)
	2	93 (92)	77.8 (92.2)
	4	95 (95)	78.0 (92.4)

Table II. Effect of the Optical Purity of the (R,R)-3 Catalyst on the Enantioselective Autoinduction^a

,	entry	optical purity of (R,R) -3 ^b (% ee)	conversion of 1° (%)	optical purity of 2 (% ee) (configuration) ^{d,e}	methodª
	1	100	94	92.0 (S)	A
	2	84.6	89	80.0 (S)	A
	3	79.4	89	76.2 (S)	A
	4	66.8	81	64.6 (S)	A
	5	40.0	62	37.2 (S)	A
	6	12.2	27	11.0 (S)	A
	7	100	95	96.2 (S)	B
	8	84.6	96	94.8 (S)	B
	9	79.4	96	96.8 (S) ^f	B
	10	66.8	89	96.0 (S)	B
	11	40.0	90	90.2 (S)	B
	12	12.2	79	86.6 (S)	B
	13 14 15 16 17 18	12.2 2.0 2.0 2.0 no catalyst no catalyst	68 4 43 39 no reaction no reaction	39.6 (R) 3.4 (S) 81.6 (S) 74.0 (R)	C A B C B C

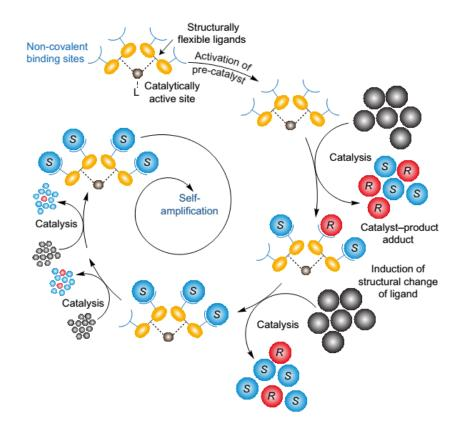
When attempting organocatalysis via a phenylalanine-hístidine adduct, a dependence of the *ee* on conversion was noticed, indication autocatalysis. When enantiomerically enriched product was added, the stereoinduction of the product outweighed the amino acid catalyst. This indicates that also non-metal complex systems should be actually possible.

Rational design of a novel autocatalysis system

General idea:

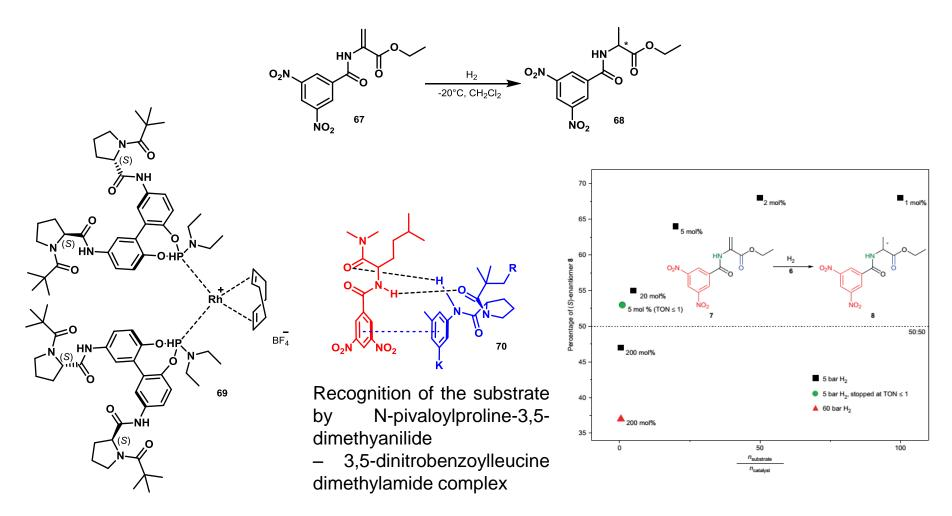
22

- 1) The catalyst inherits a flexible ligand with weak stereoinduction
- 2) By this induction, a small ee is generated in the first turnover cycles
- 3) The product binds noncovalent to the flexible ligand, leading to changes in the ligand system, changing stereoinduction
- 4) Asymmetric autocatalysis



Nat Chem 2017, 9, 179-187

Rational design of a novel autocatalysis system



At high catalyst loading the stereoinduction of the catalyst dominates the outcome, at low catalyst loadings, the induction by autocatalysis, with opposite selectivity dominates.

Nat Chem 2017, 9, 179-187

Summary and conclusions

•Racemates and enantiopure substance may show different behavior even in achiral environments

- The reason for this is formation of diastereomeric hetero- and homochiral dimers (n-mers) with different behavior/ properties
- •One consequence are NLEs in catalysis, if the prerequisites for this are met
- •The NLE may amplify or decrease the ee that can be obtained by a scalemic auxiliary
- •Models for different NLE scenarios
- •Frank Model concerning the origin of homochirality
- •Prerequisites of autocatalysis
- •The Soai reaction and its implications
- •Absolute and spontaneous asymmetric catalysis (?)